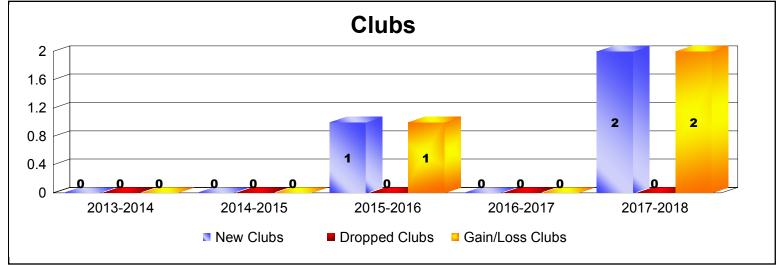
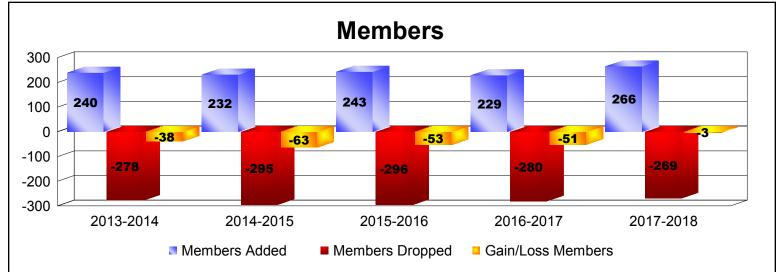
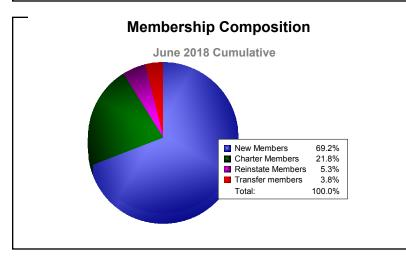
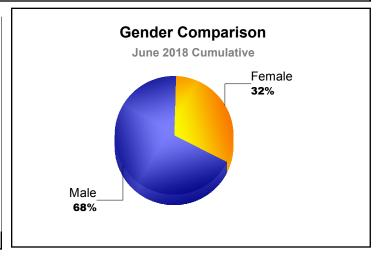
District 24 I As of June 2018 Cumulative

Year	New Clubs	Dropped Clubs	Gain/ Loss Clubs	New Members	Charter Members	Reinstate Members	Transfer Members	Total Member Added	Total Members Dropped	Gain/ Loss Members
2013-2014	0	0	0	206	9	2	23	240	-278	-38
2014-2015	0	0	0	199	4	9	20	232	-295	-63
2015-2016	1	0	1	197	26	4	16	243	-296	-53
2016-2017	0	0	0	197	0	3	29	229	-280	-51
2017-2018	2	0	2	184	58	14	10	266	-269	-3
Average	1	0	1	197	19	6	20	242	-284	-42









MBR0065 Page 1 of 1 8/27/2018 9:26:05AM